







Maintenance Brushes





Product Summary

Scratch Brushes

Popular Shoe Handle and Curved Handle scratch brushes in carbon steel, stainless steel and phosphorous bronze. Choose from classic wood handle, or new graphite black synthetic handles featuring improved ergonomics and comfort. Includes a complete selection of chip and scratch brushes produced entirely from metal.



78

Block Brushes

Straight and curved back block brushes are available in a variety of block sizes and filament styles. For tough cleaning applications.



82

Maintenance Brooms

A wide selection of quality surface sweeping brooms. Filaments range from soft horsehair to stiff palmyra and steel wire for a variety of sweeping needs.



84

Upright and Whisk Brooms

Available in a variety of fibers for a wide range of tasks, ADVANCE upright brooms and whisks are quality-built to provide a long service life. Products are available for smooth floors, rough surfaces, wet or dry, light or heavy duty. Commercial and industrial applications.



88

Broom Handles and Accessories

Features variety of threaded handles and poles for use with push brooms and squeegees, as well as floor sweep braces and brace handles.



90

Utility Brushes

A wide selection of quality-constructed utility brushes in natural, synthetic and wire filaments. Includes sanitary brushes, bottle brushes, radiator and can swabbing brushes, counter dusters and more.



Scrub Brushes

Block and Handled style brushes for a variety of cleaning and scrubbing tasks. Includes floor and deck brushes, hand brushes and gong brushes.



94



Product Summary

Squeegees

A complete range of squeegees for windows and floors, along with replacement rubber. Small, window squeegees ranging from 6" width through 18". Large, floor-type available in straight and curved, in standard and heavy duty styles.



95

Small Specialty Brushes

A variety of hand tube brushes designed for special-purpose use. Includes air tube brushes, percolator brushes and rubber hose brushes.



Platers and Moulders Brushes

Includes a wide selection of bristles and styles. Durable construction products in natural bristle and wire filaments. Selection of shoe handle, curved handle, file cleaning, wire dusters and soft moulders brush.



Tube and Automotive

Section includes parts cleaning brushes, spoke brushes, acid and side wall brushes and more.



Flue, Boiler and Pipe Brushes

An excellent selection of brushes for internal and external cleaning of cylindrical parts and tubes. Includes internal tube brushes and our new 4-in-1 pipe-fitting tool.



Painters Sundries, Chip and Paint Brushes

A complete range of general purpose, economical, throw-away chip, value paint/chip brushes, varnish brushes, wall brushes, painters sundries, stencil and marking brushes.



Paint Rollers and Accessories

A complete line of rollers, trays, handles, and other painting accessory and replacement items.





Wood Handle Brushes



ADVANCE Scratch Brushes

ADVANCE scratch brushes are manufactured to exacting standards on state-of-the-art production equipment. This ensures that all wire tufts are precision-located on the block to ensure uniform and consistent brushing performance, and long service life. ADVANCE premium hardwood scratch brush blocks are kiln-dried to keep wire tufts firmly in place, and hand-selected to ensure straightness and quality. A complete new offering of molded plastic handle scratch brushes is now available.

Plastic handle brushes are more comfortable, especially in Shoe Handle style, due to ergonomic construction. They provide good leverage, allowing a more powerful brush stroke than can be achieved with a curved handle brush. And, they won't rot, splinter or crack over time - providing good longevity for the occasional user.

Optional scraper (1-7/16" wide) for loosening especially difficult material.



General purpose brushing tools for maintenance applications. Removal of rust, paint, scale, dirt and other debris. Cleans metal parts, threads and much more.

Wire	Brush	Fill Material	l x w	Trim	Qty	EDP Number	
Rows	Part Length			Length		without scraper	with scraper
3 x 11	4	Carbon Steel Wire	12-7/8 x 7/8	1-1/8	12	85000	-
2 x 18	5-3/4	Carbon Steel Wire	13-3/4 x 5/8	1-3/16	12	85001	-
3 x 19	6-1/4	Carbon Steel Wire	13-3/4 x 7/8	1-3/16	12	85002	85003
		Stainless Steel Wire				85004	-
		Bronze Wire				85005	-
4 x 19	6-1/4	Carbon Steel Wire	13-3/4 x 1-1/8	1-3/16	12	85006	85007
		Stainless Steel Wire				85008	-
		Bronze Wire				85009	-



Effective for cleaning pipe threads and welds. Also for removal of rust, paint, dirt, and debris. Popular in the oil and gas industries.

Brush	Fill Material	Block	Trim	Qty	EDP Number	
Part Length		Size I x w	Length		without scraper	with scraper
5	Carbon Steel Wire	10 x 3/8	1-3/16	12	85028	-
	Stainless Steel Wire				85029	-
5	Carbon Steel Wire	10 x 5/8	1-3/16	12	85030	-
	Stainless Steel Wire				85031	-
5	Carbon Steel Wire	10-1/4 x 1-1/8	1-3/16	12	85033	85034
	Stainless Steel Wire				85035	-
	Bronze Wire				85036	-
	Part Length 5	Fart Length 5 Carbon Steel Wire Stainless Steel Wire Stainless Steel Wire Stainless Steel Wire Carbon Steel Wire Stainless Steel Wire Stainless Steel Wire Stainless Steel Wire	Part Length 5 Carbon Steel Wire 5 Stainless Steel Wire 5 Carbon Steel Wire 5 Stainless Steel Wire	Part Length 5 Carbon Steel Wire 10 x 3/8 1-3/16 Stainless Steel Wire 5 Carbon Steel Wire 10 x 5/8 1-3/16 Stainless Steel Wire 5 Carbon Steel Wire 5 Carbon Steel Wire 10-1/4 x 1-1/8 1-3/16 Stainless Steel Wire	Fart Length 5 Carbon Steel Wire 10 x 3/8 1-3/16 12 Stainless Steel Wire 10 x 5/8 1-3/16 12 Stainless Steel Wire 10 x 5/8 1-3/16 12 Stainless Steel Wire 5 Carbon Steel Wire 10-1/4 x 1-1/8 1-3/16 12 Stainless Steel Wire 10-1/4 x 1-1/8 1-3/16 12 Stainless Steel Wire	Part Length



Heavy Duty scratch brush has wood handle and steel scraper attachment.

Wire Rows	Brush	Fill Material	Block	Trim		EDP N	umber
	Part Length		Size l x w	Length	Qty	without scraper	with scraper
4 x 11	4-1/2	Carbon Steel Wire	11 x 1-5/8	1-1/2	12	-	85071



Synthetic Block and Economy Scratch Brushes



Curved handle wire scratch brush with
plastic block that won't splinter, crack or rot.

Wire	Brush Part Length	Fill Material		Trim _.		EDP Number	
Rows			Size I x w	Length	Qty	without scraper	with scraper
3 x 19	6-1/4	Carbon Steel Wire	13-3/4 x 7/8	1-1/8	12	85012	85013
		Stainless Steel Wire				85014	-
		Bronze Wire				85015	-
4 x 19	6-1/4	Carbon Steel Wire	13-3/4 x 1-1/8	1-3/16	12	85016	85017
		Stainless Steel Wire				85018	-
		Bronze Wire				85019	-

Curved Handle Synthetic Block w/
Comfort Grip

Plastic block scratch brush equipped with a comfortable grip.

Wire Rows	Brush Part Length	Fill Material	Block Size l x w	Trim Length	Qty	EDP N without scraper	lumber with scraper
3 x 19	6-1/4	Carbon Steel Wire	13-3/4 x 7/8	1-1/8	12	85020	85021
		Stainless Steel Wire				85022	-
		Bronze Wire				85023	-
4 x 19	6-1/4	Carbon Steel Wire	13-3/4 x 1-1/8	1-3/16	12	85024	85025
		Stainless Steel Wire				85026	-
		Bronze Wire				85027	-



Wire	Brush	Fill Material	Block	Trim		EDP Number	
Rows	Part Length		Size I x w	Length	Qty	without scraper	with scraper
4 x 16	5	Carbon Steel Wire	10-1/4 x 1-1/8	1-3/16	12	85037	85038
		Stainless Steel Wire				85039	-
		Bronze Wire				85040	-



Wire	Brush	Fill Material	Block	Trim	Trim	Trim.	EDP Number	
Rows	Part Length		Size I x w	Length	Qty	without scraper	with scraper	
4 x 16	5	Carbon Steel Wire	10-1/4 x 1-1/8	1-3/16	12	85041	85042	
		Stainless Steel Wire				85043	-	
		Bronze Wire				85044	-	



Brush	Fill Material	Material Block Trii	Trim		EDP Number	
Part Length		Size I x w	Length	Qty	without scraper	with scraper
andle						
6	Carbon Steel Wire	13-3/4 x 7/8	1-3/16	12	85045	_
	Stainless Steel Wire				85047	_
6	Carbon Steel Wire	13-3/4 x 1	1-3/16	12	85048	_
	Stainless Steel Wire				85050	_
ndle						
5	Carbon Steel Wire	10 x 1	1-3/16	12	85051	-
	Stainless Steel Wire				85053	-
	Part Length andle 6	Part Length andle 6 Carbon Steel Wire Stainless Steel Wire Carbon Steel Wire Stainless Steel Wire Stainless Steel Wire Odle 5 Carbon Steel Wire	Part Length andle 6 Carbon Steel Wire Stainless Steel Wire 6 Carbon Steel Wire 13-3/4 x 7/8 Stainless Steel Wire 5 Stainless Steel Wire 13-3/4 x 1 Stainless Steel Wire 10 x 1	Part Length andle 6 Carbon Steel Wire 5 Carbon Steel Wire 6 Carbon Steel Wire 6 Carbon Steel Wire 5 Carbon Steel Wire 13-3/4 x 7/8 1-3/16 1-3/16 Stainless Steel Wire 13-3/4 x 1 1-3/16 Stainless Steel Wire 10 x 1 1-3/16	Part Length andle 6 Carbon Steel Wire 13-3/4 x 7/8 1-3/16 12 Stainless Steel Wire 6 Carbon Steel Wire 13-3/4 x 1 1-3/16 12 Stainless Steel Wire Stainless Steel Wire Carbon Steel Wire Stainless Steel Wire Carbon Steel Wire 10 x 1 1-3/16 12	Part Length Size Length Qty without scraper



Welders Toothbrushes, Small Cleaning and Inspection Brushes



Wire Rows Wide	Brush Part Length	Fill Material	Block Size l x w	Trim Length	Qty	EDP Number
3x7	1-1/2	Carbon Steel Wire	7-1/2 x 1/2	1/2	36	85054
		Stainless Steel Wire				85055
		Bronze Wire				85056

Wire set in wooden block with stainless steel staples.



Wire Rows Wide	Brush Part Length	Fill Material	Block Size l x w	Trim Length	Qty	EDP Number
3x7	1-1/2	Carbon Steel Wire	7-1/2 x 1/2	1/2	36	85058
		Stainless Steel Wire				85059



Wire Rows Wide	Brush Part Length	Fill Material	Block Size l x w	Trim Length	Qty	EDP Number
3x7	1-1/2	Stainless Steel Wire	7-1/2 x 1/2	1/2	36	85060



Wire Rows Wide	Brush Part Length	Fill Material	Block Size l x w	Trim Length	Qty	EDP Number
3x7	1-1/2	Stainless, Nylon	7-1/4 x 1/2	1/2	12	85063
		Brass, Nylon				85064

Great for small area cleaning such as welding applications and inspection. .006 wire for fine cleaning.



Wire Rows Wide	Brush Part Length	Fill Material	Block Size I x w	Trim Length	Qty	EDP Number
2 x 9	2-1/2	Stainless Steel Wire	8-5/8 x 1/2	1/2	36	85065
		Aluminum Wire				85066
		Brass Wire				85067



Scratch and Chip Brushes

ADVANCE Metal Made scratch and chip brushes feature total metal construction: Steel handles, with a selection of Steel and Stainless filaments available. With no plastic or wood components, these specially brushes are extremely heat resistant, and won't burn or melt.

Safely use ADVANCE Metal Made brushes for brushing hot metals, cleaning hot welds, and in any environment where an open flame is present.



Overall Length	Fill Material	Wire Face Width	Trim Length	Qty	EDP Number
8-1/2	Carbon Steel Wire	1	1-5/8	12	85121
	Stainless Steel Wire				85135



Wire Rows	Overall Length Wide	Brush Part Length	Fill Material	Trim Length	Qty	EDP Number
2x13	9-1/4	3-1/4	Carbon Steel Wire	7/8	12	85123
			Stainless Steel Wire			85137



Wire Rows	Overall Length Wide	Brush Part Length	Fill Material	Trim Length	Qty	EDP Number
2x6	6-3/4	1-3/8	Carbon Steel Wire	3/4	12	85122
			Stainless Steel Wire			85136



Length Overall	Wire Face Width	Fill Material	Trim Length	Qty	EDP Number
5-1/2	1-1/4	Carbon Steel Wire 1-5/8 12		85124	
		Stainless Steel Wire			85138
7-1/4	2-1/2	Carbon Steel Wire	3-3/8	12	85125
		Stainless Steel Wire			85139



Standard, Curved, and Flat Wire



Originally designed for butcher block cleaning, this block brush has been adapted to pipeline and industrial machine applications.

Excellent for cleaning concrete forms.

Wire Rows	Brush Length (Inches)	Fill Material	Block Width	Trim Length	Qty	EDP Number
5 x 10	4-1/2	Carbon Steel Wire	1-1/2	1-3/16	12	85081
6 x 19	7-1/4	Carbon Steel Wire	2-1/4	1-3/4	12	85082
		Stainless Steel				85083



Wire Rows	Brush Length (Inches)	Fill Material	Block Width	Trim Length	Qty	EDP Number
9 x 21	7-3/8	Carbon Steel Wire	2-7/8	1-3/16	12	85084



Wire Rows	Brush Length (Inches)	Fill Material	Block Width	Trim Length	Qty	EDP Number
5 x 10	7-3/4	Carbon Steel Wire	2-5/8	1	12	85091
5 x 10	7-3/4	Carbon Steel Wire	2-5/8	1-1/4	12	85092
5 x 10	7-3/4	Carbon Steel Wire	2-5/8	1-7/16	12	85093



Wire Rows	Brush Length (Inches)	Fill Material	Block Width	Trim Length	Qty	EDP Number
8 x 12	9-1/4	Carbon Steel Wire	3-3/4	1-1/4	12	85094



Round Wire, Chipping Hammer, Flat Wire, Pipeline Dauber



Wire Rows	Brush Length (Inches)	Fill Material	Block Width	Trim Length	Qty	EDP Number
5 x 8	5-1/8	Carbon Steel Wire	2-9/16	1-5/16	72	85101



Fits all popular models of chipping hammers

that have an attached cleaning brush.

Wire Rows	Brush Length (Inches)	Fill Material	Block Width	Trim Length	Qty	EDP Number
3 x 15	4-11/16	Carbon Steel Wire	13/16	1-3/16	12	85085



Wire Rows	Brush Length (Inches)	Fill Material	Block Width	Trim Length	Qty	EDP Number
4 x 10	7-3/4	Carbon Steel Wire	2-1/4	4	1	85095
5 x 10	7-3/4	Carbon Steel Wire	2-5/8	2	1	85096
5 x 10	7-3/4	Carbon Steel Wire	2-5/8	3	1	85097
5 x 10	7-3/4	Carbon Steel Wire	2-5/8	4	1	85098



White Tampico brush for hand-applying pipe coatings. Brush head 3-1/2" oval.

Wire Rows	Brush Length (Inches)	Fill Material	Block Width	Trim Length	Qty	EDP Number
5 x 10	5-1/8	Tampico	2-9/16	1-5/16	12	85101



Floor Sweeps - Fine Sweeping

Vantage Product Line



ADVANCE BRUSH is proud to introduce the new VANTAGE line of maintenance brushes and accessories. The VANTAGE line features a complete selection of high quality hand

brushes including brooms, paint and chip brushes, and much more for home, industrial and professional use. VANTAGE is the new solution for your maintenance brush needs.

Wide selection of filaments

Stiffness, liquid retention, durability and cost are just a few of the characteristics that make certain fibers better for certain jobs. We offer many varieties of both natural and synthetic filaments in our maintenance brushes and floor sweeps.

Please refer to the chart on **page 6** of this catalog for detailed information on all of our available filament types.

"Flagged" filament

Many brushes have "flagged" (also known as "feathered") bristles. Flagged bristles


contain split ends which decrease stiffness and add liquid and dust retention properties. This soft, synthetic fiber is ideal for dusting, fine sweeping of smooth surfaces and washing vehicles without scratching.



100% black horsehair bristles, for fine sweeping of smooth floors such as tile, linoleum, polished hardwood, etc.



High-quality sweep for best cleaning of fine dirt on smooth floors. Horsehair-nylon mix stapled into lacquered hardwood block with two threaded handle holes.



Flagged bristles for sweeping smooth, highly-polished floors and smooth concrete. Sweeps even the finest dust or grit. Two threaded holes.



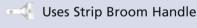
Flagged bristles for sweeping smooth, highly-polished floors and smooth concrete. Sweeps even the finest dust or grit. Foam plastic block.

Maintenance Broom Guide								
Model	Description	Page no.						
FS	Standard floor sweeps	84						
GB	Garage Brooms	86						
ST	Street Brooms	87						
SP	Steel Frame Strip Brooms	87						
WB	Wire Brooms	87						
CF	Concrete Finishing Brushes	88						
DC	Driveway Coating Brushes	88						
UP	Upright Brooms	88						
WK	Hand Whisk Brooms	88						
FS - A	Contractor Line Sweeps	89						

Broom Handle Key

Please see page 90 for additional information on broom handles and other accessories.





Uses	Threaded Handle	Use	es Contra	actor Ha	ndle
Block	Filament	Block	Trim		ED

Block Type	Filament Description	Block Size (inches)	Trim Length	Qty	EDP Number
Model FS - 01		18	3	12	89210
Lacquered Hardwood	100% black horsehair	24	3	12	89211
Two threaded holes		30	3	12	89212
		36	3	12	89213
Model FS - 02	Horsehair / nylon mix	18	3	12	89214
Lacquered Hardwood		24	3	12	89215
Two threaded holes		30	3	12	89216
		36	3	12	89217
Model FS - 04		16	3	12	89221
Lacquered Hardwood	Silver flagged-tip plastic	18	3	12	89222
Two threaded holes		24	3	12	89223
		30	3	12	89224
		36	3	12	82225
Model FS - 04P		18	3	12	89230
Foam plastic w/ threads	Silver flagged-tip plastic	24	3	12	89231



Floor Sweeps - Medium Sweeping


Medium sweeping brooms are for general purpose maintenance tasks. All staple set in block.



Excellent for shop and store use. Oil-resistant, washable black synthetic fill with crimped center stock and straight casing.



Brown plastic center rows sweep coarse dirt while flagged-top plastic casing sweeps fine dust and grit. For smooth or rough floors with heavy dirt accumulation.



Black tampico fiber in a lacquered hardwood block.




Popular broom has black tampico center with tampico and horsehair casing.



High quality broom with good flexing action. Grey tampico center with horsehair and nylon-reinforced casing.

Block Type	Filament Description	Block Size (inches)	Trim Length	Qty	EDP Number
Model FS - 05		14	3	12	89232
Lacquered Hardwood	Black synthetic fill	16	3	12	89233
Two threaded holes		18	3	12	89234
		24	3	12	89236
		30	3	12	89238
		36	3	12	89239
Model FS - 06		18	3	12	89240
Lacquered Hardwood	Brown plastic center fill w/	24	3	12	89241
Two threaded holes	Flagged silver plastic casing	30	3	12	89242
		36	3	12	89243
Model FS - 07		12	3	12	89244
Lacquered Hardwood	Black tampico fill	14	2-5/8	12	89245
Two threaded holes			3		89246
		16	2-5/8	12	89247
			3		89248
		18	2-5/8	12	89249
			3		89250
		24	2-5/8	12	82952
			3		82953
		30	3	12	82955
		36	2-5/8	12	82956
			3		82957
Model FS - 08		14	3	12	89258
Lacquered Hardwood	Black tampico center fill w/	16	3	12	89259
Two threaded holes	Tampico / horsehair casing	18	3	12	89260
		24	3	12	89261
		30	3	12	89262
		36	3	12	89263
Model FS - 09		18	3	12	89264
Lacquered Hardwood	Grey tampico center fill w/	24	3	12	89265
Two threaded holes	Horsehair / nylon casing	36	3	12	89266
Model FS - 11	Red Union Mix Center w/	18	3-1/4	12	89271
Lacquered Hardwood	Grey Tampico Border	24	3-1/4	12	89272
Model FS - 12		18	3	12	89273
Foam Plastic w/ threads	Black synthetic fill	24	3	12	89274
Model FS - 14		18	3	12	89277
Foam Plastic w/ threads	Yellow synthetic fill	24	3	12	89278



Black plastic bristles staple-set in foam plastic block. For wet or dry sweeping of rough or semi-smooth surfaces.



Oil treated stiff palmetto center with horsehair casing. Stiffer center moves heavy dirt in factory or warehouse.



Densely set yellow plastic bristles. For wet or dry sweeping. Excellent versatility, can handle fine dust or coarse debris.



Floor Sweeps, Garage and Street Brooms - Coarse Sweeping

Heavy Sweeping brooms are recommended for sweeping concrete and other rough surfaces such as pavement and factory floors.



Non-absorbent brown plastic filament may be used for wet or dry sweeping. Oil-resistant and easy to wash.



Stiff Palmyra fiber for wet or dry sweeping on rough concrete or wood floors.



Stiff black polypropylene fill is not affected by grease, water, or oil. For wet or dry sweeping of rough concrete or asphalt.



Heavy-Duty street broom heavily filled with 5 rows of African Bass fiber.

Block Type	Filament Description	Block Size (inches)	Trim Length	Qty	EDP Number
Model FS - 16		16	3	12	89283
Lacquered Hardwood	Brown / red plastic fill	18	3	12	89285
Two threaded holes		24	3	12	89287
		30	3	12	89288
		36	3	12	89289
Model GB - 01		14	4	12	89318
Lacquered Hardwood	Stiff Palmyra fill	16	4	12	89319
Two threaded holes		18	4	12	89320
		24	4	12	89322
		30	4	12	89324
		36	4	12	89325
Model GB - 02		18	4	12	89326
Lacquered Hardwood	Stiff black polypropylene	24	4	12	89327
Model ST - 01		14	6-1/4	12	89342
Sanded hardwood	African bass fill	16	6-1/4	12	89343
Model ST - 02		14	6-1/4	12	89344
Sanded Hardwood	Bass / Palmyra mix	16	6-1/4	12	89345
			7-1/4	12	89346
Model ST - 03		14	5-1/4	12	89347
Sanded Hardwood	Brown plastic fill	16	5-1/4	12	89348
		18	5-1/4	12	89349
		24	5-1/4	12	89350
Model ST - 04					
Sanded Hardwood	Red dyed palmyra fill	16	6-1/4	12	89351
Model ST - 05		14	5	6	89352
Sanded Hardwood	Safety Orange plastic fill	16	5	6	89353
		18	5	6	89354
		24	5	6	89355
Model ST - 07		14	4-1/2	6	89357
Sanded Hardwood	White plastic fill	16	4-1/2	6	89358



Bass / Palmyra mix for wet or dry sweeping of barns, streets, highway work, etc.



Dyed palmyra stalk with wide flared ends for sweeping close to curbs.



Durable stiff white plastic fiber with flared end, will outlast natural fibers.



Durable stiff synthetic fiber with flared end, will outlast most natural fibers.



Heavy-gauge orange plastic will not absorb mold, mildew, or water. Safety Orange color perfect for high visibility use.



Strip Brooms and Heavy Sweeping Wire Brooms



Fine sweep for general industrial use. Tubular steel frame with high-quality, tough synthetic bristles.



Medium sweep for general industrial use. Tubular steel frame with high-quality, tough synthetic bristles.



Coarse sweep for general industrial use. Tubular steel frame with high-quality, tough synthetic bristles.

Block Type	Filament Description	Block Size (inches)	Trim Length	Qty	EDP Number
Model SP - 01					
Tubular steel frame	Fine synthetic fill	24	3-1/4	12	89313
Model SP - 02		18	3-1/4	12	89314
Tubular steel frame	Medium synthetic fill	24	3-1/4	12	89315
Model SP - 03		18	3-1/4	12	89316
Tubular steel frame	Coarse synthetic fill	24	3-1/4	12	89317
Model WB - 01	Black tampico w/ wire center	18	3	12	89359
Lacquered hardwood	Horsehair / plastic border	24	3	12	89360
Model WB - 02		16	2-7/8	12	89361
Lacquered hardwood	Round steel wire center w/	18	2-7/8	12	89362
	Black tampico border	24	2-7/8	12	89363
Model WB - 03	Round steel wire center w/	18	3	12	89364
Lacquered hardwood	Tampico / horsehair border	24	3	12	89365
Model WB - 04	Tempered carbon steel	12	2-1/2	1	89366
Sanded hardwood	Round wire, 6 rows wide	13-7/8	2-1/2	1	89367
			3-1/2	1	89368
		16	3-1/2	1	89369
Model WB - 05	.017 x .059 tempered				
Sanded hardwood	Flat carbon steel wire	14	5	1	89370

Broom Handle Key

Please see page 90 for additional information on broom handles and other accessories.

Uses Tapered Handle

Uses Strip Broom Handle

Uses Threaded Handle

Uses Contractor Handle



Steel wire center row easily penetrates dirt and grease. Black horsehair and plastic border. For dry sweeping of rough surfaces and paved floors.



Steel wire center row, black Tampico inside rows, black horsehair and plastic border. Ideal for filling stations, garages, wherever heavy dirt or grease accumulate.



Flat wire broom features .017 x .059 tempered carbon steel wire. Especially effective for work on uneven, rough surfaces, as in road repair and steel millwork.



Steel wire center with shorter trim than surrounding tampico fiber fill. Added pressure engages wire with the brushing surface to penetrate heavy dirt and grease.



Excellent for heavy duty floor cleaning. This round wire broom has stiff wires that really move heavy sweepings and remove accumulations adhering to rough surfaces.



Concrete Finishing and Driveway Coating Brushes Upright, Track and Whisk Brooms



For applying fine finishes on newly poured concrete. Block features threaded hole for handle, and drilled hang-up hole.



White tampico fill with squeegee on block. Used to brush black-top dressing into cracks and holes during paving.



Palmyra fill in smooth hardwood block. Permits fast distribution of black-top dressing on driveways and paved surfaces.

Block Type	Filament Description	Block Size (inches)	Trim Length	Qty	EDP Number
Model CF - 01		18	3	6	89337
Lacquered Hardwood	Black polypropylene fill	24	3	6	89338
		30	3	6	89339
		36	3	6	89340
		48	3	6	89341
Model DC - 01					
Sanded hardwood	White tampico fill	10	2	12	89371
Model DC - 02		11	2	12	89372
Sanded Hardwood	Palmyra Fill w/squeegee	18	2	12	89373

Handle Dia. x Length	Filament Description	No. Sews	Sweep Width (inches)	Trim Length	Overall Length	Qty	EDP Number
Model UP - 01							
1-1/8 x 39 with chisel	Bass fiber	3	10	7-1/2	55	6	89374
Model UP - 02							
1-1/8 x 39	Bass fiber	1	10-1/2	10-1/4	53	6	89375
Model UP - 03							
7/8 x 37	Selected corn	3	10	9-1/2	56	12	89376
1-1/8 x 37	Selected corn	3	11	10-1/2	56	12	89377

Handle Type	Filament Description	No. Sews	Sweep Width (inches)	Trim Length	Overall Length	Qty	EDP Number
Model WK - 01							
Metal cap with ring	Selected corn	3	4-1/2	4-1/2	10	12	89378
Model WK - 02							
Wire loop handle	Palmyra fill	1	4-1/2	3	10	12	89379
Model WK - 03							
Wooden handle	Stiff natural fill	1	4-1/2	3	9-3/4	12	89380



Track brooms feature a narrow face for softer sweeping. This broom has a steel chisel handle end for tough-to-remove debris such as chewing gum.



Bass fiber for wet or dry sweeping on rough floors. Compact for use in narrow areas.



Selected corn filament for light sweeping on smooth floors. Compact broom with 3 twine sews and one wire band for long life.



Use on dust, lint and fine dirt in office, factory or home. Topped by convenient hanging ring.



Economical whisk for multi-purpose dusting. Twisted-in wire construction, loop handle.



For heavy duty cleaning. Has a wood handle grip.



Floor Sweeps - Contractor Series

Special block and handle assembly eliminates handle stress. Heavy-Duty line requires special handle (EDP 89901) and is recommended for use with heavy-duty handle brace (EDP 89922). See page 90 for handles, braces, and other broom accessories.



Fine sweep for smooth, highly polished floors and smooth concrete. Will sweep finest dust or grit.



Medium sweep for wood, concrete, asphalt, tile, etc.



Coarse plastic center with fine flagged border rows. For dry sweeping of smooth or rough floors with heavy dirt buildup.





Coarse sweep with tough palmyra fill for wet or dry sweeping of rough or smooth concrete, driveways, and floors.



Coarse sweep for wet or dry sweeping of concrete and asphalt. Also good for wet floors such as in creameries and industrial settings. Brown plastic fill.



Coarse sweep with stiff black polypropylene fill. Will not soften from water, oils, or grease.

Broom Handle Key

Please see page 90 for additional information on broom handles and other accessories.

Uses Tapered Handle



Uses Strip Broom Handle



Uses Threaded Handle



Uses Contractor Handle



Threaded Handles, Tapered End Handles, Special Purpose Handles



Wooden handles made of smooth, lacquered hardwood. Easily attach to push brooms. Plastic thread model features plastic coating for fortifying wood threads.

Tapered wood handle for use with pushbrooms, deck scrubs, windows, roof brushes and squeegees. Use with replaceable handle tips and handle braces.

Handle Length (Feet)	Handle Dia. (Inches)	Qty	EDP Number
Wooden H	andle – Wo	od Thread	5
4-1/2	15/16	12	89882
5	15/16	12	89883
6	15/16	12	89884
4-1/2	1-1/8	12	89885
6	1-1/8	12	89887
Wooden H	andle – Pla	stic Thread	S
5	15/16	12	89893
Wooden H	landle – Me	tal Thread	5
5	15/16	12	89889
5	1-1/8	12	89891
Wooden H	andle – Tap	ered End	
11	3/4	12	89894
4-1/2	1-1/8	12	89897
5	1-1/8	12	89899
6	1-1/8	12	89900



Metal "Utility" quality metal extension pole has threaded end.

Fiberglass professional quality extension pole. Fiberglass housing with aluminum extension.

"Flo-Thru" Handle for use with window and wash brushes. Attaches to standard hose for continuous water flow. Includes on/off control valve and combination tapered/threaded end.

Handle Length (Feet)	Handle Dia. (Inches)	Qty	EDP Number			
Aluminum	Handle - N	/letal Threa	ds			
5	15/16	12	89905			
Telescoping Handles						
4-8	1	6	89913			
6-12	1	6	89914			
Flo-Thru Handle						
5	7/8	12	89919			



Brace attachment handle features a reversible cast aluminum brace 7" wide. Attaches directly to brush block with wing nuts.

Contractor style handle features malleable metal connector on high-grade lacquered hardwood pole. For use with FS-A push broom series.

Strip broom handle for use with SP series floor sweeps. 5' length.

Handle Length (Feet)	Handle Dia. (Inches)	Qty	EDP Number				
Brace Attachment Handle							
5	1-1/8	12	89902				
Contractor Handle							
5	1-1/8	12	89901				
Strip Broo	m Handle						
5	1-1/8	12	89903				



Dust Pans, Handle Accessories, Handle Braces



Grey plastic dustpan is durable, lightweight, and will not dent.



Black metal dust pan is 20 gauge steel with enamel finish.

Item Size (Inches)	Qty	EDP Number
Plastic Hand Dust Pa	ın	
12 (edge)	12	89875
Metal Hand Dust Pa	n	
12 (edge)	12	89876
16 (edge)	12	89877
Lobby Dust Pan		
12 (edge)	6	89878



Heavy-duty plastic pan with lightweight handle. Gravity-pivoting bucket can be locked down.



Convenient replacement tips, threaded plastic.



Metal clamp-on threaded tip also works as an adapter for threaded poles.

Item Size (Inches)	Qty	EDP Number		
Handle Tip - Plastic Threads				
15/16 (dia.)	12	89923		
Handle Tip - Metal Threads				
15/16 (dia.)	1	89925		



This brace fits on the underside of the handle between handle and block. Attaches easily with wing nuts. Brace is reusable.



This sturdy, reusable steel brace clamps around the handle and fastens to the block with screws. Adds strength and stability. Especially useful with Contractor Handle.

Brace Type	Qty	EDP Number
Standard	1	89921
Heavy Duty	1	89922



Counter Dusters and Wash Brushes



Counter Brushes in three grades for convenient light cleaning and sweeping of small flat surfaces such as counters, table tops and work surfaces.

Heavy Duty line brush for general use and

coarse sweeping. Heat resistant, Standard Line features raised end brushes in corners. Versatile, picks up fine dust as well as heavy dirt.

Premium Line is for very fine sweeping.

Overall Length	Trim Length	Block Type	Filament Description	Qty	EDP Number				
Premium Line - Fine Sweep									
8	2-1/2	Wood block	Black horsehair	12	89390				
	2-3/4	Wood block	Black horsehair and nylon	12	89393				
9	2-1/4	Wood block	Black horsehair	12	89394				
	2-1/2	Wood block	Black horsehair and nylon	12	89395				
Standard	Line - Me	edium Sweep							
8	2-1/2	Plastic	Black horsehair and nylon	12	89397				
	2	Wood block	White Tampico	12	89398				
9	2-1/2	Plastic	Black horsehair and nylon	12	89399				
Heavy Duty Line - Coarse/General Purpose Sweep									
8	2-1/2	Plastic	Black Tampico	12	89400				
		Wood block	Black Tampico	12	89402				
9	2-1/2	Plastic	Black Tampico	12	89405				



Wash Brushes with staple set construction are great for cleaning all kinds of windows, glass surfaces, automotive surfaces, siding,

Soft flagged synthetic filament will not scratch surfaces.

For use as hand-held brushes, or use with Flo-Thru handle for high-powered cleaning. Threaded hole on all brushes.

Trim Length	Block Type	Filament Description	Qty	EDP Number			
Window Brushes - Round and Oblong							
2-1/2	Round plastic	Soft grey flagged synthetic fill	6	89449			
2-1/2	Oblong plastic	Black and white flagged synthetic	6	89451			
Car / Truck Wash Brush							
2-1/4	Molded plastic	Black and white flagged synthetic	6	89456			
	Length Brushes - 2-1/2 2-1/2 2-1/2	Length Type Brushes - Round and Oblo 2-1/2 Round plastic 2-1/2 Oblong plastic ck Wash Brush	Length Type Description Brushes - Round and Oblong 2-1/2 Round plastic Soft grey flagged synthetic fill 2-1/2 Oblong plastic Black and white flagged synthetic k Wash Brush 2-1/4 Molded plastic Black and white	Length Type Description Brushes - Round and Oblong 2-1/2 Round plastic Soft grey flagged 6 synthetic fill 2-1/2 Oblong plastic Black and white 6 flagged synthetic Ek Wash Brush 2-1/4 Molded plastic Black and white 6			



Lavatory Brushes, Hand Bottle Brushes, Radiator Brushes, Can Brushes

Brushes for cleaning lavatories, containers and other hard to reach areas such as radiators. For home and industrial use.



Durable wood handle, twisted wire brush enhances thorough cleaning of lavatory bowls.

Overall Length	Handle Type	Filament Type	Brush Part Length	Trim Length	Qty	EDP Number
24	Wood	White Tampico	5-1/2	2-1/4	12	89419
		Stiff Fiber	5-1/2	2-1/4	12	89421
		Black Nylon	5-1/2	2-1/4	12	89423
	Curved wood	Grey Tampico (spiral)	6	3-1/2	12	89428
19-1/2	Wood / wire	Grey Tampico	5	2-1/4	12	89429
	Wood / wire	White Tampico	6-1/2	2-1/4	12	89430



Durable wood handle or flexible wire handle, spiral wound tip brush is beneficial for deep cleaning of bottles and narrow, hard to reach interior spaces.

Overall Length	Handle Type	Filament Type	Brush Part Length	Brush Diameter	Qty	EDP Number
15	Wood	Nylon	5	3 to 2-1/2	12	89432
18	Twisted in Wire	Horsehair/nylon	6	2-3/4	12	89434
			7	3	12	89435



Overall Length	Handle Type	Filament Type	Brush Part Length	Brush Diameter	Qty	EDP Number
30	Twisted in wire	Black horsehair	7	2-1/4	1	89437



Wood handle, spiral-wound Tampico brush designed for cleaning multi-gallon cans and other containers.

Overall Length	Handle Type	Filament Type	Brush Part Length	Brush Diameter	Qty	EDP Number
24	Wood	Grey Tampico	6	3-1/2	12	89438



Deck Brushes, Hand Scrub Brushes, and Car Brushes



For scrubbing floors and decks. Home and industrial use.

Brush Size I x w	Block Type	Filament Description	Trim Length	Qty	EDP Number		
Regular Fill 6 x 18 Rows							
10 x 2-3/4	Hardwood	Palmyra	2	12	89514		
12 x 2-3/4	Hardwood	Palmyra	1-7/8	12	89515		
Heavy Fill 6 x 18 Rows							
10 x 2-3/4	Hardwood	High density Tampico	2	12	89516		
	Hardwood	Polypropylene	2	12	89517		



Dependable scrub brushes for general purpose scrubbing and cleaning. Removes paint, oil and other foreign substances off smooth and rough surfaces.

Brush Size I x w	Block Type	Filament Description	Trim Length	Qty	EDP Number
Pointed End					
8-3/4 x 2-1/4	Hardwood	Palmyra	3/8	12	89519
		White Tampico	1-1/8	12	89521
		Yellow polypropylene	1-1/8	12	89522
Square End					
8 x 2-3/4	Hardwood	Plastic fill	1-1/4	12	89526
	Hardwood w/ threaded hole	Plastic fill	1-1/4	12	89527
	Hardwood	Palmyra	1	12	89528
	Hardwood w/ threaded hole	Palmyra	1-1/8	12	89529
	Hardwood	White Tampico	1-1/8	12	89530
	Hardwood w/ threaded hole	White Tampico	1	12	89531
Hand / Nail Clear	ning				
5 x 1-1/2	Hardwood	Plastic	3/4	72	89532
	Plastic	Plastic	3/4	72	89533

Fe	nder Brushes
	Long Handle Brushes
c	Orania Commission
•	
	Short Handle Brushes
4	

For general purpose scrubbing and industrial use				
on metal surfaces, specifically cans, auto fenders,				
wheel covers, hub caps, and car detailing.				

Overall Length	Filament Description	Trim Length	Qty	EDP Number	
Can Brushes - Lon	g Handle				
21-1/2	Cream-colored synthetic	2	12	89439	
	Palmyra	2	12	89440	
	Stiff fiber	2	12	89441	
	White Tampico	2	12	89443	
Can Brushes - Short Handle					
10	Cream-colored synthetic	2	12	89444	
	Palmyra	2	12	89445	
	Stiff fiber	2	12	89446	
	White Tampico	2	12	89447	



Squeegees - Window and Floor



Overall Size	Frame Plating	Blade Material	Blade Size		EDP N	lumber
(Inches)	riading	Waterial	w x d	Qty	Squeegee	Replacement
18	steel	red gum	2 x 3/16	12	89471	89497
24	steel	red gum	2 x 3/16	12	89472	89498

For pushing debris and liquids from concrete, title, linoleum, etc. to achieve a clean, dry surface.




Overall Size	Frame Plating	Blade Blade Material Size		4 /	EDP N	lumber
(Inches)	. iddiig	Material	w x d	Qty	Squeegee	Replacement
18	cadmium steel	Neoprene	2 x 1/4	12	89473	89499
24	cadmium steel	Neoprene	2 x 1/4	12	89474	89500
30	cadmium steel	Neoprene	2 x 1/4	12	89475	89501
36	cadmium steel	Neoprene	2 x 1/4	12	89476	89502

Premium performance squeegee features superior construction and heavier blade for industrial use.




Overall Size	Frame Plating	Blade Material			EDP N	umber
(Inches)	riating	Material	w x d	Qty	Squeegee	Replacement
18	cadmium steel	Neoprene	2-1/2 x 1/4	12	89477	89503
24	cadmium steel	Neoprene	2-1/2 x 1/4	12	89478	89504
30	cadmium steel	Neoprene	2-1/2 x 1/4	12	89479	89505
36	cadmium steel	Neoprene	2-1/2 x 1/4	12	89480	89506

Premium construction for industrial use. Curved ends allow improved control of large amounts of liquid. 36" comes with a handle brace.



Overall Size	Frame Plating	Blade Material	Blade Size		EDP N	lumber
(Inches)	riating	Material	w x d	Qty /	Squeegee	Replacement
18	painted metal	gray rubber	1-7/8 x 3/16	12	89481	-
24	painted metal	gray rubber	1-7/8 x 3/16	12	89482	-
36	painted metal	gray rubber	1-7/8 x 3/16	12	89483	-

Serrated rubber blade is perfect for applying texture to newly poured concrete. Painted steel frame with cast aluminum socket for tapered poles.



Size	Plating	Material	Size	Size			EDP N	lumber
(Inches)	riamig	Material	w x d	Qty	Squeegee	Replacement		
6	steel	Red gum	1 x 3/16	6	89464	89490		
8	steel	Red gum	1 x 3/16	6	89465	89491		
10	steel	Red gum	1 x 3/16	6	89466	89492		
12	steel	Red gum	1 x 3/16	6	89467	89493		
14	steel	Red gum	1 x 3/16	6	89468	89494		
16	steel	Red gum	1 x 3/16	6	89469	89495		
18	steel	Red gum	1 x 3/16	6	89470	89496		


Angle front type. Plated steel frame and handle socket. Blade securely fastened with machine screws.



Tube and Spout Brushes



Wire tube and spout brushes are used for internal cleaning in industrial, dairy and laboratory applications.



Straight face. Brush fill comes in Stiff Black Horsehair or Nylon.



* 1-1/4 brush diameter at wide end tapered to 3/4" at narrow end.



Percolator Brushes are straight face. Horsehair fill. For cleaning percolators and coffee urns.

Air Tube	Brushes	THE RESERVE THE PERSON NAMED IN COLUMN TWO IS NOT THE PERSON NAMED IN COLUMN TWO IS NAMED IN COLUMN TWO I
0		

Farm and ranch industry use. For cleaning bottle filling machines.

Rubber Hose Brushes
- WHITE WAR

Farm and ranch industry use. For cleaning milking machines.

Milk Tube Brushes	

Farm and ranch industry use. For cleaning bottle filling machines.

Filament Type	Face Type	Dia. (Inches)	Brush Part Length	Overall Length	Qty	EDP Number
.003 CS	Straight	3/16	1-1/2	7	12	89560
.005 CS	Straight	3/16	1-1/2	7	12	89561
.003 C3		1/4	1-1/2	7	12	89562
		1/2	2	8	12	89563
.006 CS	Straight	1/4	1-1/2	8	12	89564
		3/8	1-1/2	8	12	89565
		1/2	2	8	12	89566
.008 CS	Straight	1/2	2	8	12	89567
.006 SS	Straight	3/16	1-1/2	7	12	89568
			1/4	7	12	89569
			3/8	8	12	89570
		1/2	2	8	12	89571
Black Horsehair	Straight	1/4	2	6-1/4	12	89572
		5/16	1-1/2	9	12	89573
		1/2	3	8-1/2	12	89574
		3/4	3	8-1/2	12	89575
		1	4	12	12	89576
		1-1/4	4	12-7/8	12	89577
	Tapered*	1-1/4	5	12	12	89586
Nylon	Straight	1/4	2	6-1/8	12	89578
		1/2	3	8-1/2	12	89580
		3/4	3	8-1/2	12	89581
		1	4	12	12	89582
		1-1/4	4	13	12	89583
		2	5	15	12	89585
Black Horsehair	Straight	1/2	2	12	1	89587
		5/8	3-1/2	24	1	89588


Black Horsehair	Straight	1/4	4-3/4	26	1	89590
		3/8	4	26	1	89591
		1/2	4	26	1	89592

Black Horsehair	Straight	1/2	4-1/2	42	1	89593
		5/8	4-1/2	42	1	89594
		3/4	4-1/2	42	1	89595


Black Horsehair	Straight	1	4-1/2	40-1/2	1	89596
		1-1/4	4-1/2	40-1/2	1	89597
		1-1/2	4-1/2	40-1/2	1	89598
		2	4-1/2	40-1/2	1	89599



Curved and Shoe Handle



Wire Rows Wide	Brush Length (Inches)	Fill Material	Block Size l x w	Trim Length	Qty	EDP Number			
Curved Handle – Non-Wire									
4	5	White Tampico	13 x 1-1/4	1	12	89540			
4	5	Black Bristle	13 x 1-1/8	1	12	89541			
Curved H	andle – W	/ire							
3	5-1/2	Fine Steel	13 x 7/8	1	12	89542			
3	5-1/2	Fine Brass	13 x 7/8	1	12	89544			
3	5-1/2	Fine Stainless	13 x 7/8	1	12	89546			
4	5-1/2	Fine Steel	13 x 1-1/8	1	12	89543			
4	5-1/2	Fine Brass	13 x 1-1/8	1	12	89545			
4	5-1/2	Fine Stainless	13 x 1-1/8	1	12	89547			



Shoe handle platers brush is ergonomically
designed for a comfortable grip.

Wire Rows Wide	Brush Length (Inches)	Fill Material	Block Size l x w	Trim Length	Qty	EDP Number			
Shoe Handle – Non-Wire									
4	5	Grey Tampico	10 x 1-1/16	1	12	89548			
4	5	Black Nylon	10 x 1-1/16	1	12	89549			
Curved Handle – Wire									
3	5	Fine Steel	10 x 13/16	1	12	89550			
3	5	Fine Brass	10 x 13/16	1	12	89552			
4	5	Fine Steel	10 x 1-1/16	1	12	89551			
4	5	Fine Brass	10 x 1-1/16	1	12	89553			



Corrocion	resistant wire.	Hardwood	block
Corrosion	resistant wire.	Hardwood	DIOCK.

Wire Rows Wide	Brush Length (Inches)	Fill Material	Block Size I x w	Trim Length	Qty	EDP Number
1	4-3/4	Carbon (Wire Drawn)	10 x 3/8	3/4	12	89555
1	5	Stainless (Staple Set)	10 x 3/8	3/4	12	89556



File Cleaning, Wire Duster and Soft Molders



Brush Size (Inches)	Fill Material	Block Size l x w	Trim Length	Qty	EDP Number
8-1/4	Carbon Steel	3-3/4 x 1-1/2	1/4	12	89557
8-1/4	Carbon Steel with Nylon brush	3-3/4 x 1-1/2	1/4 (steel) 3/4 (nylon)	12	89558

Great for file cleaning and tube roughing.



Soft brushing action for dusting, cleaning chips and borings, etc.

Wire Rows Wide	Brush Size (Inches)	Fill Material	Block Size l x w	Trim Length	Qty	EDP Number
4x8	5-3/4	Carbon Steel	2-3/4 x 1-1/8	2-3/8	12	89559



Stapled in hardwood block.

Wire Rows Wide	Brush Length (Inches)	Fill Material	Block Size l x w	Trim Length	Qty	EDP Number Handle Material Wood
4	9-1/4	Black Horsehair	9-1/4 x 1-1/8	2-7/8	12	89554



Parts, Dome, Acid, Radiator and Sidewall



Grey tampico fiber or black crimped polypropelene fill. Bright ferrule. Round tapered handles.



Trim		EDP N	lumber	
Length	[Qty]/	Tampico	Polypro	
Parts Cleaning Pointed				
2-5/8	12	89609	-	
3	12	89610	-	
2-3/4	12	-	89612	
3	12	-	89613	
Parts Cleaning Flat				
2-3/4	12	-	89614	
	Length 2-5/8 3 2-3/4 3 aning Flat	2-5/8 12 3 12 2-3/4 12 3 12 aning Flat	Length Qty Tampico ning Pointed 2-5/8	



Pure black bristle or nylon fill. Bright seamless ferrule. Round tapered handle.



Twisted in wire brush part. Plain wood handle. *Tapers from 2-7/8" diameter to 1-1/4".

Brush Dia.	Trim Length		EDP N	lumber
(Inches)	Lengui	[Qty]/	Bristle	Nylon
Dome Trir	n Brushe	5		
1	2-1/2	12	89615	-
1-1/4	2-3/4	12	-	89616

Brush Dia.	Brush Length	Length Overall	Qty	EDP Number		
(Inches)				Tampico		
Spoke/Grill Brushes						
2-7/8*	10	15	12	89617		

Tin Handle Acid Brushes	

Flat face. Stiff black horsehair. High quality.

Brush Width	Trim Length	Length Overall	Qty	EDP Number
(Inches)				Horsehair
Tin Hand	le Acid Br	ushes		
5/16	3/4	6	144	89601
3/8	7/8	6	144	89602
1/2	7/8	6	144	89603
3/4	1	6	144	89604



Brush Dia. (Inches)	Brush Length	Length Overall	Qty	EDP Number Horsehair	
Radiator Tube Brushes					
1/2	1-1/2	90	12	89600	

Stiff bristle twisted in wire handles, with loop end.



White sidewall tire brushes have crimped brass wire fill. Staple set.

W	rush /idth iches	Brush Width	Overall Length	Overall Length	Trim	Qty	EDP Number Brass
Sid	lewall	Brushes					
1	-1/4	2-1/2	1-5/8	6-3/4	5/8	12	89619
2	2-12	3	2-1/2	8-3/4	5/8	12	89620



Internal Cleaning Brushes



Cleans tubes and fittings inside and outside. Apply to soldering prep, deburring, drill hole cleaning and cleaning battery terminals. Inside diameter 3/4" and 1/2", tube outside diameter 7/8" and 5/8".

Inside Diameters (Inches)	Outside Diameters (Inches)	Qty	EDP Number
4 in 1 Tool			
3/4, 1/2	7/8, 5/8	1	89642




Tube Fitting brush is equipped with a handfitting handle. Cleaning action assures leakproof joints.



Tube Fitting End Cleaner is an external end cleaner. This brush features a plastic case to protect user's hands from sharp edges.



Equipped with 1/8" pipe nipple.



Equipped with 1/4" x 2-1/2" pipe nipple. 60" handle. (EDP 89648).

Handle Length (Inches)	Qty	EDP Number
Galvanized Wire H	landle	
60	1	89648



Flue brushes are round wire, style "W," double spiral style. Flue equipped with 1/4" x 2-1/2" pipe nipple.

Nominal Tubing (Inches)	Exact Size Brush	Qty	EDP Number
Tube Fitti	ing Intern	al Cleaning Bru	shes
1/8	17/64	12	89625
1/4	25/64	12	89626
3/8	33/64	12	89627
1/2	21/32	12	89628
5/8	25/32	12	89629
3/4	29/32	12	89630
7/8	1-1/32	12	89631
1	1-5/32	12	89632
1-1/4	1-7/16	12	89633
1-1/2	1-11/16	12	89634
2	2-3/16	12	89635

lube Fitt	ing End C	leaner brusnes	
1/4	3/8	6	89636
3/8	1/2	6	89637
1/2	5/8	6	89638
5/8	3/4	6	89639
3/4	7/8	6	89640
7/8	1	6	89641

Brush Length (Inches)	Exact Size Brush	Qty	EDP Number
Condense	er Pipe Br	ushes	
4	1/2	1	89643
	5/8	1	89644
	3/4	1	89645
	7/8	1	89646
	1	1	89647
Brush Length	Exact Size	Flue Size Otv	EDP Number

Length Size (Inches) Length **Flue Brushes** 4-1/2 89649 3/4 1 1-1/4 89651 1-1/4 1-1/2 89652 1-1/2 1-3/4 89653 1-3/4 2 89654 2 2-1/4 89655 2-1/4 2-1/2 89656 2-1/2 2-3/4 89657 2-3/4 3 89658 3 3-1/4 89659 3-1/4 3-1/2 89660

3-3/4

89661

89662

3-1/2

3-3/4



Roof, Masonry, and Whitewash Brushes



For applying roof and foundation coatings.
Wood block. Requires tapered pole (see
page 108 for information). For use with hot
or cold coatings.

Block Size	No. Rows	Filament Type	Trim Length	Qty	EDP Number
Roof Brush - Tuf	ted				
6-1/4x1-3/4	3 (knot)	Tampico	3-1/2	12	89800
8-1/4 x 1-3/4	4 (knot)	Tampico	4	12	89802



For applying cold coatings to roofs and foundations. Wood block. Requires tapered pole (see page 108 for information).

Block Size	No. Rows	Filament Type	Trim Length	Qty	EDP Number
Roof Brush - Blo	ck Style				
7 x 2-1/2	n/a	Synthetic	2-1/2	12	89804

Masonry Brush				

White Tampico fiber set into hardwood block. Extra heavy fill, handle attached.

Block Size	No. Rows	Filament Type	Trim Length	Qty	EDP Number
Masonry Brush					
6	2	Tampico	3	12	89808
6-1/2	5	Tampico	3-7/8	12	89814
7	2	Tampico	3	12	89809



White Tampico fiber staple set into hardwood block. Tapered handle hole (see **page 108** for handle information)

Block Size	No. Rows	Filament Type	Trim Length	Qty	EDP Number
Whitewash Brus	h				
8	2	Tampico	2-1/2	12	89818



Marking, Stencil, and Glue Brushes



Natural bristle brush set in seamless metal ferrule. Natural polished wood handle.

Filament Type	Width (Inches)	Trim Length	Qty	EDP Number			
Marking Brush - Chiseled							
Black bristle	1/4	7/8	1	89821			
	3/8	1	1	89822			
	1/2	7/8	1	89823			
	5/8	1-15/16	1	89824			
	3/4	1-15/16	1	89825			
	1	1-3/4	1	89826			



Natural bristle brush set in seamless metal ferrule. Plain wood handle. Available in camel hair and black bristle filaments.

Filament Type	Width (Inches)	Trim Length	Qty	EDP Number		
Marking Brush - Round						
Camel hair	9/64	5/8	12	89839		
	5/32	3/4	12	89840		
	3/16	7/8	12	89841		
	7/32	7/8	12	89842		
	1/4	1-1/16	12	89843		
	9/32	1-1/8	12	89844		
Black bristle	5/32	3/4	12	89846		
	7/32	1	12	89848		
	9/32	1-1/8	12	89850		



Stiff black bristle set in bright metal seamless ferrule. Clear lacquered wood handle.

Filament Type	Width (Inches)	Trim Length	Qty	EDP Number
Stencil Brush				
Black China bristle	7/8	1-1/4	12	89858
	1-1/8	1-1/8	12	89860
	1-1/4	1-1/2	12	89861
	1-1/2	1-5/8	12	89862
	2	1-3/4	12	89863



Can also be used as a parts cleaning brush. Plain wood handle. Stiff grey bristle in metal ferrule, bridled.

Filament Type	Width (Inches)	Trim Length	Qty	EDP Number	
Glue Brush					
Grey bristle	1/2	1-1/2	12	89852	
	3/4	1-13/16	12	89853	
	1	2	12	89855	



EDP

Number

Sash and Chip Brushes





sh Brush	Brush Size (Inches)	Dia. (Inches)	Trim Length	Qty
	Round Sa	ash Brush		
2000	6	7/8	2-1/8	12
THE REAL PROPERTY.	8	1	2-1/8	12
	10	1-1/8	2-1/2	12
	Brush	Brush	Trim	



VANTAGE sash tools are filled with natural black bristle, and are set into bright metal ferrules. Also used for mold cleaning and as parts cleaning brushes, and for application of gunk, adhesive, and grease in industrial applications.

Kouna Sa	Koung Sash Brush					
6	7/8	2-1/8	12	89665		
8	1	2-1/8	12	89666		
10	1-1/8	2-1/2	12	89667		
Brush Size (Inches)	Brush Width (Inches)	Trim Length	Qty	EDP Number		
Oval Sas	h Brush					
2	1/2	1-13/16	12	89674		
4	13/16	2	12	89675		
6	1	2-1/16	12	89677		
8	1-1/8	2-1/4	12	89678		
10	1-1/4	2-1/4	12	89679		
Brush Size (Inches)	Brush Width (Inches)	Trim Length	Qty	EDP Number		
Flat Sash Brush						
9/16	2	2-3/4	12	89692		





Overall Width (Inches)	Thick- ness	Trim Length	Qty	EDP Number		
Chip Brushes - White						
1/2	1/4	1 1/2	36	89695		
1	5/16	1-1/2	36	89696		
1-1/2	5/16	1-1/2	24	89697		
2	3/8	1-3/4	24	89698		
2-1/2	3/8	1-3/4	24	89699		
3	3/8	1-3/4	24	89700		
4	3/8	1-3/4	12	89701		
Double Thick Chip Brushes - White						
4	11/16	2-1/2	12	89702		







other industrial applications. Economy quality white and black bristle. Wood handles.

2-1/2	3/0	1-3/4	24	09099		
3	3/8	1-3/4	24	89700		
4	3/8	1-3/4	12	89701		
Double Thick Chip Brushes - White						
4	11/16	2-1/2	12	89702		
Chip Bru	shes - Blac	:k				
1/2	1/4	1 1/2	36	89703		
1	5/16	1-1/2	36	89704		
1-1/2	5/16	1-1/2	24	89705		
2	3/8	1-3/4	24	89706		
2-1/2	3/8	1-3/4	24	89707		
3	3/8	1-3/4	24	89708		
4	3/8	1-3/4	12	89709		
Double Thick Chip Brushes - Black						
4	11/16	2-1/2	12	89710		



Wall Brushes



"Better" quality natural bristle brush for general painting. Good quality black bristle. Green plastic handles.

Wall Brush - Bristle **Best Quality**

"Best" quality natural bristle brush. Longer length black bristle for increased capacity and longer life. Yellow plastic handle. Protected in a vinyl sleeve

Overall Width (Inches)	Thick- ness	Trim Length	Qty	EDP Number	
Better Quality Bristle Wall Brush					
1/2	1/4	1-3/4	20	89711	
1-1/4	3/8	1-3/4	20	89712	
2	3/8	2	20	89714	
2-1/2	3/8	2	10	89715	
3	1/2	2	10	89716	
4	1/2	2-1/4	10	89717	

Best Quality Bristle Wall Brush 1-1/4 3/8 2 20 89718 2-1/4 2 1/2 89719 1/2 2-1/2 89720 4 5/8 2-3/4 10 89721

Professional Quality Bristle Wall Brush

2	3/4	3	10	89724
3	7/8	3-1/4	5	89725
4	7/8	3-1/2	5	89726

EDP

Number

89734 89735 89737

89739

89740

10



Professional quality natural bristle brushes give the best performance and durability. Softer white bristle gives smooth finish. Great for oil paints, urethane, varnish, etc. Wood handle gives most comfort and ease

Protected in a vinyl sleeve. Nickel plated ferrule.

Wall Brush - Synthetic **Better Quality**



Better quality polyester wall brush. Great value brush. Polyester is stiff and allows use as a glue applicator and general cleaning brush. Green plastic handle.

Wall Brush - Synthetic **Best Quality**



"Best" quality polyester brush. Economical to be used as "throw-away," but still provides improved performance. Orange plastic handle. Packaged in vinyl sleeve.

Overall Width (Inches)	Thick- ness	Trim Length	Qty
Better Qu	iality Sy	nthetic Wa	all Brus
1/2	1/4	1-3/4	20
1-1/4	3/8	1-3/4	20
2	2/9	2	20

Best Quality Synthetic Wall Brush

1/2

1/2

1-1/4	3/8	2	20	89741
2	1/2	2-1/4	20	89742
3	1/2	2-1/2	10	89743
4	5/8	2-3/4	10	89744

2

Overall Width (Inches)	Thick- ness	Trim Length	Qty	EDP Numbe
Premier S	ynthetic	: Wall Brusl	h	
1-1/4	1/2	2-1/4	20	89745

1-1/4	1/2	2-1/4	20	89745
2	5/8	2-1/2	20	89746
3	3/4	3	10	89747
4	7/8	3-1/4	10	89748
Professional Synthetic Wall Brush				

Toressional Synthetic Wall Brasil					
2	3/4	2-3/4	10	89749	
3	7/8	3-1/4	5	89750	

Wall Brush - Synthetic **Premier Quality**



"Premier" quality nylon/polyester brush for top quality finishes. Nylon component provides increased durability and excellent workability. Blue foam injected handle and full packaging.

Wall Brush - Synthetic **Professional Quality**



Professional wall brush features solid round tapered polyester/nylon filaments for long lasting performance. Wood handle gives most comfort and ease of use. Full packaging. Stainless steel ferrule.



Wall Brushes, Detail Brushes



"UltraGrip" brushes provide exceptional paint release and coverage. Unique rubberized handle provides the most ergonomic comfort. Stainless steel ferrule. Polyester filament.

Overall Width (Inches)	Thick- ness	Trim Length	Qty	EDP Number
3	3/4	3	10	89751
4	7/8	3-1/4	10	89752



Angular brushes designed for "cutting in" for precise painting. Usually for detail painting around trim, corners, etc. Polyester/Nylon mix is designed for all coatings. Blue plastic handle and full packaging.

Overall Width (Inches)	Thick- ness	Trim Length	Qty	EDP Number
1-1/2	1/2	2-1/8	10	89729
2	5/8	2-5/8	10	89730
2-1/2	5/8	2-7/8	10	89731



"Blended" brush is mixture of white bristle and polyester. Results in a "fine finishing" brush for use with all stains, varnishes, urethanes, and marine coatings. This formulation combines stiffness of polyester with the smooth finish of white bristle. Ideal for woodworking and where finish quality is important Brush has a plastic handle and a protective vinyl sleeve.

Overall Width (Inches)	Thick- ness	Trim Length	Qty	EDP Number
3	3/4	2-3/4	10	89732
4	3/4	3	10	89733



Inexpensively priced, single use foam paint brushes for small touch-up jobs. Use on smooth surfaces with all paints, stains, varnishes, urethanes, melamine and gloss paints. Not recommended for shellac and lacquer.

Overall Width (Inches)	Thick- ness	Trim Length	Qty	EDP Number
1	9/16	2	48	89788
2	9/16	2-7/16	48	89789
3	9/16	2-7/16	36	89790
4	9/16	2-7/16	24	89791



Roller Refills and Frames



Econo grade refill provides the lowest cost knitted fabric. Suitable when a quality finish is not required. Econo quality PVC core. Bulk packed.

Overall Width (Inches)	Pile Height	Material	Qty	EDP Number
9	3/8	Poly/Knit	30	89753



"Best" quality knitted polyester fabric. Provides great coverage and a better finish. Available in a wide range of pile heights for all painting circumstances. PVC core.

Overall Width (Inches)	Pile Height	Material	Qty	EDP Number
3	1/4	Poly/Knit	20	89768
4	1/4	Poly/Knit	20	89769
4	3/8	Poly/Knit	20	89770
9	1/4	Poly/Knit	30	89755
9	3/8	Poly/Knit	25	89756
9	1/2	Poly/Knit	20	89757
9	3/4	Poly/Knit	16	89758
9	1-1/4	Poly/Knit	16	89759



"Polylamb" provides a high quality polyester/nylon fabric. Excellent paint carrying capacity and high durability makes "Polylamb" perfect for all painting and industrial coatings. Solvent resistant phenolic cores.

Overall Width (Inches)	Pile Height	Material	Qty	EDP Number
9	1/4	Knit	30	89762
9	3/8	PolyNylon	25	89763
9	1/2	PolyNylon	20	89764
9	3/4	PolyNylon	16	89765



"Mocryl" specialty fabric is specifically formulated to apply all high & semi-gloss paints, urethanes, enamels, varnish, and melamines. Smooth finishes. Also solvent resistant phenolic cores.

Overall Width (Inches)	Pile Height	Material	Qty	EDP Numbe
Mocryl Specialty Roller				
9	1/8	Mocryl/Nylo	n 20	89767




5 wire cage frame allows tight fit with refills for less slipping. Comfortable plastic handle is threaded for use with extension poles.

Overall Width (Inches)	Cage Diameter / Refill Core Size	Qty	EDP Number			
Pro Rolle	Pro Roller Frame					
9	1-1/2	10	89771			
Econo Ro	ller Cage					
9	1-1/2	10	89772			
Trim Roller Cage						
3	1-1/2	24	89774			
4	1-1/2	24	89775			
_	,_					



Econo quality cage frame suitable for econo roller refills.



Trim roller cage frame suitable for trim rollers.



Time Trimmer, Mocryl Trim Coater and Paint Trays



"Gold stripe" woven fabric is ideal for quickly painting most surfaces. Fabric over end of refill will paint both sides of corner at same time. Small diameter gets into tight spots. Also gives great finish.

Overall Width (Inches)	Pile Height	Material	Qty	EDP Number
4	7/16	Woven	100	89779
6	7/16	Woven	100	89780



Velour fabric is specifically designed for fine finishes on smooth surfaces. Gives best results on metal surfaces.

Overall Width (Inches)	Pile Height	Material	Qty	EDP Number
4	5/32	Pro-Knit	100	89781



"Time Trimmer" frame for use with Gold Stripe and Velour rollers. Threaded handle to accommodate standard extension poles.

Frame Length (Inches)	Refill Size	Qty	EDP Number			
"Time Trimmer" Frame						
12	4 - 6	20	89782			
16	4 - 6	20	89783			



Mini mocryl trim rollers are best for "Fine Finishes". Mini-diameter roller and steel handle are perfect for small area painting. Ideal for gloss paints, enamels, varnishes, melamine, marine finishes and epoxy. Refills available.

Width (Inches)	Height		ty	Number		
Mocryl Trim Mini Wire Frame & Roller						
3	1/8	Mocryl/Nylon	20	89785		
Mocryl Trim Roller Refills						
3	1/8	Mocryl/Nylon	20	89786		

Overall Pile Material T EDP



Professional plastic tray has unique design with deep well for added capacity (4 qt.) Impact resistant recycled polyproplene is also resistant to solvents. The professional's choice.

Available liners are made of solvent resistant R-PetG material. These disposable liners saves time and energy by eliminating clean up time.

Overall Capacity Liquid	Dimensions I x w x h	Qty	EDP Number		
Metal Tray					
2 qt.	15-3/4 x 11-3/4 x 3	10	89776		
"Time Trimmer" Tray					
1 qt.	12-3/4 x 6-7/8 x 2-1/4	20	89784		
Super Tray					
1 gal.	15 x 11-1/2 x 3-3/4	10	89777		

15 x 11-1/2 x 3-3/4 50

Super Tray Liners
1 gal. 15 x 1



"Time Trimmer" Mini Tray is constructed of solvent resistant R-PetG material. 6" width to accommodate the Gold Stripe or Velour rollers.



Metal Tray holds 2 qt. capacity. For use with all 9" rollers

89778